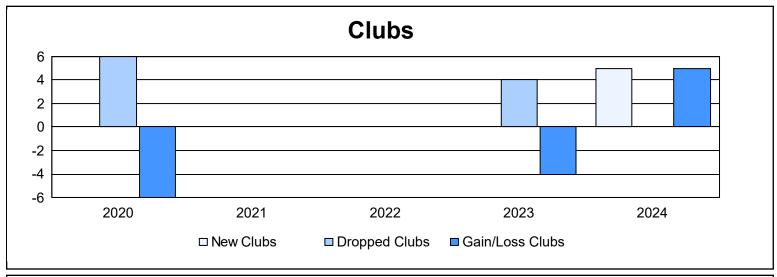
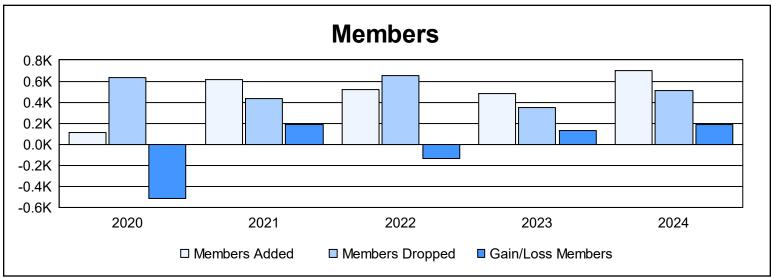
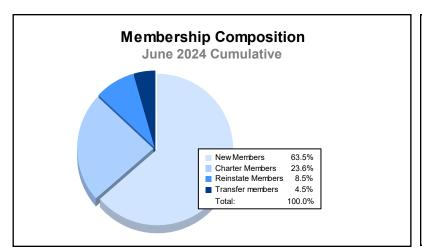
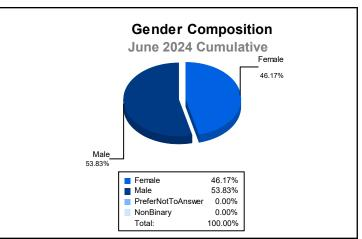
District 386 As of June 2024 Cumulative

Year	New Clubs	Dropped Clubs	Gain/ Loss Clubs	New Members	Charter Members	Reinstate Members	Transfer Members	Total Member Added	Total Members Dropped	Gain/ Loss Members
2019-2020	0	6	-6	0	60	43	11	114	631	-517
2020-2021	0	0	0	477	54	26	58	615	431	184
2021-2022	0	0	0	326	73	59	65	523	655	-132
2022-2023	0	4	-4	408	31	22	23	484	352	132
2023-2024	5	0	5	442	164	59	31	696	511	185
Average	1	2	-1	331	76	42	38	486	516	-30









MBR0065 Page 2 of 2 8/14/2024 5:22:56PM